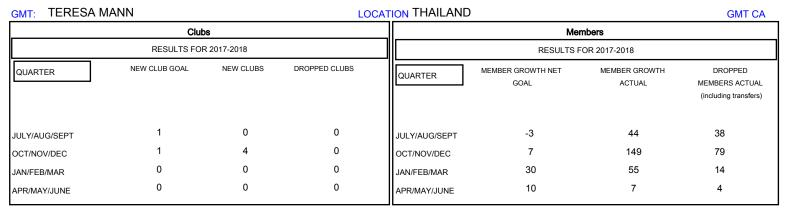
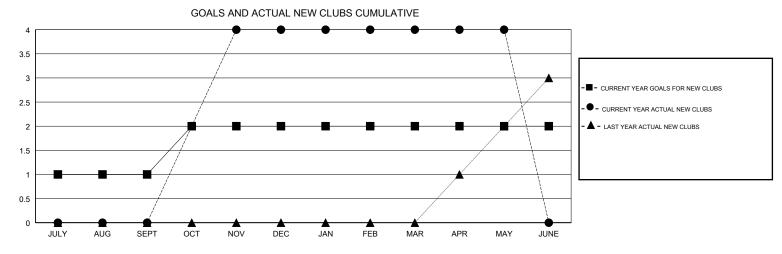


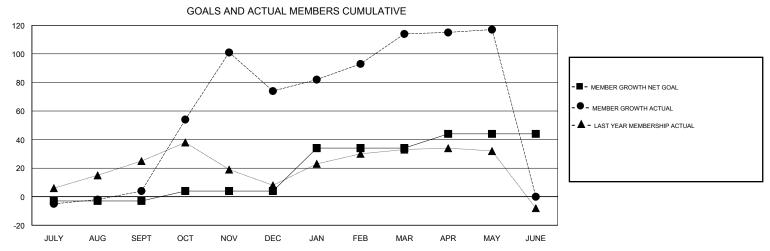
MONTHLY MEMBERSHIP PROGRESS REPORT

District 310 E

Results as of: 05/31/2018







DROPPED CLUBS: 0 DROPPED MEMBERS		38 CLUBS OF 57 ADDED 1 OR MORE NEW MEMBERS	GENDER DISTRIBUTION MALE 685 (45.51%) FEMALE 820 (54.49%) Women Percentage Fiscal Year Goal: 53%	
DECEASED	3	CLICK HERE FOR CUMULATIVE MEMBERSHIP DATA	TOTAL FAMILY UNIT MEMBERS	89
CLUB CANCELLED	0			
OTHER	132		FAMILY MEMBERS PAYING HALF DUES	50
TOTAL	135			